# PACIFIC COOLABAH GLOBAL ACTIVE CREDIT

Z ACC SHARE CLASS | EUR

FACTSHEET | 30 August 2024

# **KEY FACTS**

# **Pricing information**

Nav price (30 Aug 24):	10.730
Pricing frequency:	Any Business Day

## **Portfolio managers**

Manager names: Chris Joye Roger Douglas Fionn O'Leary

# Fund facts

Fund size (USD m):	25.0m	
Investment manager:	Pacific Asset Management	
Sub-investment manager:	Coolabah Capital Investments	
Launch date of fund:	10 Oct 23	
Launch date of class:	29 Nov 23	
Fund structure:	Irish UCITS	
Fund type:	Credit Long Only	
Share class type:	Accumulating	
Base currency:	USD	
Currencies available:	GBP, USD, EUR, CHF, AUD, NZD, JPY	
Benchmark:	Bloomberg Global Aggregate Corporate Hedgeo Index	
Dealing frequency:	Any Business Day	
Subscription cut off:	Noon the prior day	
Auditors:	Deloitte	
Depositary:	Citi Depositary Services Ireland	
Administrators:	Citibank Europe Plc	
Identifiers		
ISIN:	IE000F0LUSV5	
Bloomberg:	PCCLGEZ ID	
SEDOL:	BPSK8R9	
Charges		
Initial Charge:	None	
AMC:*	0.50%	

### IMPORTANT INFORMATION

Ongoing Charges Figure: 0.75%

The Ongoing Charges Figure (OCF) is an estimate based on projected expenses and may vary from year to year. An estimate is used in order to provide the figure that will most likely be charged. For more information about charges please see the Key Investor Information Document (KIID) and "Fees and Expenses" of the Funds Prospectus and Supplement. \*Included in the OCF.

#### Investment objective

To achieve a return in excess of global corporate bond markets and outperform the benchmark by 150-200bps by investing primarily in global investment grade corporate debt securities and government or sovereign bonds, using derivatives where appropriate.

#### Fund manager commentary

In August, the PCGA USD share class outperformed the benchmark Bloomberg Global Aggregate Corporate Index. Alpha was attributable to active new issue trading and the portfolio tilt to more highly rated, lower beta assets.

In the midst of the summer lull, August was characterised by two key events. The first days of the month were marked by extreme moves in risk markets peaking on 5 August where, at one point, the Nikkei index was down 20% intra-day and the VIX reached 60%. This three standard deviation shock was variously attributed to unwinding of the USDJPY "carry" trade and an increased risk of a "hard-landing" in the US economy, all of which was exacerbated by summer illiquidity.

Later in the month at the annual Jackson Hole conference for academics and central bankers, Chair Jerome Powell signalled that the Fed intended to cut policy rates at its 18 September meeting. It remains an open question as to whether the Fed eases by 25bps or 50bps, which will be resolved by the incoming labour market data

Markets recovered quickly from the extreme sell off and synthetic credit spreads actually finished the month lower (the US CDX CDS index was -3bps tighter while iTraxx Europe CDS Index was -2bps tighter). Ahead of expected seasonal peaks in bond supply, benchmark credit spreads for corporate bonds slightly underperformed their derivative index counterparts. US credit spreads, as measured by the Bloomberg USD Corp Agg Index, ended the month 1bps tighter at 92bps. The corresponding European benchmark credit index finished the month 6bps wider at 116bps.

The absolute performance of PCGA was partly driven by the rally in US government bond yields, with the US 10-year yield declining 13bps to close the month at 3.90%, after touching an intra-month low of 3.66% on the 5 August.

In mid-August there was an earlier-than-usual re-opening of seasonal bond supply as those issuers who had missed the July window attempted to get ahead of anticipated September spike in primary issuance. Deals were typically characterised by slim new issue premia and issuers seeking to extend duration.

PCGA participated in a number of primary deals globally, including from financial and corporate issuers such as ABN Amro, Svenska Handelsbanken, NBN Co, and sub-sovereign issuers including governments of New South Wales, Queensland and South Australia, and the Canadian Public Sector State Pension Plan.

1/2

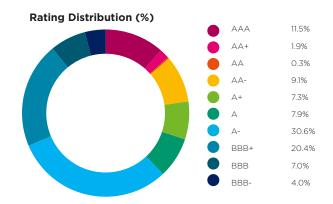


# **PORTFOLIO BREAKDOWN**

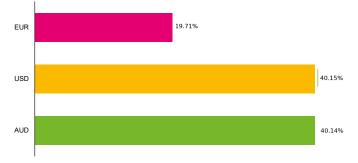
## **Fund characteristics**

No. of Issuers*	410
No. of Holdings*	2790
Average portfolio credit rating	Α
Yield (USD)	5.04%
Duration	5.8

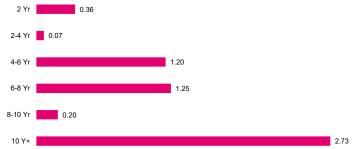
\*includes synthetic exposure via index swap



### **Currency of Instrument (%)**



#### **Duration Contribution**



Holdings and allocations are subject to change. Totals may not sum to 100% due to rounding.

# **PLEASE GET IN TOUCH**



Pacific Asset Management 74 Wigmore Street London, W1U 2SQ United Kingdom

**Contact us** T +44 20 3970 3100 E info@pacificam.co.uk www.pacificam.co.uk For daily updates on this fund and more information please visit our website

#### IMPORTANT INFORMATION - FOR AUTHORISED USE ONLY

This document is issued and approved by Pacific Capital Partners Limited (PCP), which is authorised and regulated by the Financial Conduct Authority. This document is intended primarily for internal use, but may be distributed upon request to investment professionals and exempt investors in accordance with the FSMA 2000 (Promotion of Collective Investment Schemes Exemptions Order 2005) for authorised purposes only. It does not constitute advice, an offer or a recommendation to purchase or sell any financial products and you should not rely on the information in making an investment decision. The information and analysis contained herein are based on sources believed to be reliable. However, we do not guarantee their timeliness, accuracy or completeness, nor do we accept liability for any loss or damage resulting from your use or reliance upon of this document. Any opinions expressed reflect our current judgment at the date of this document and are subject to change without notice. Past performance is not necessarily a guide to future performance. This report is not directed to or intended for distribution to or use by any person or entity in any jurisdiction where such distribution, publication or use would be unlawful. This document may not be reproduced (in whole or in part), transmitted, modified or used for any public or commercial purpose without the prior written permission of PCP. Pacific Asset Management is a trading name of PCP.

Waystone Investment Management (IE) Limited is the European investment distributor and is authorized in Ireland as an investment firm under the Markets in Financial Instruments Directive. Waystone Investment Management (IE) Limited is regulated by the Central Bank of Ireland and acts as a distributor in the European Union under reference number C1011. This document is a marketing communication. It is not a solicitation or an offer to buy or sell the fund and it cannot be considered as a contractually binding document or an information document required by any legislative provision. Please refer to the prospectus, Key Investor Information Document, SFDR disclosure and other legal documentation that can be obtained from www.pacificam.co.uk before making any final investment decisions. A summary of investor rights is also available www.pacificam.co.uk. The management company, Waystone Management Company (Ireland) Ltd., have the right to terminate the arrangements made for the marketing of Pacific AM in certain jurisdictions and to certain investors in accordance with applicable laws and regulations.